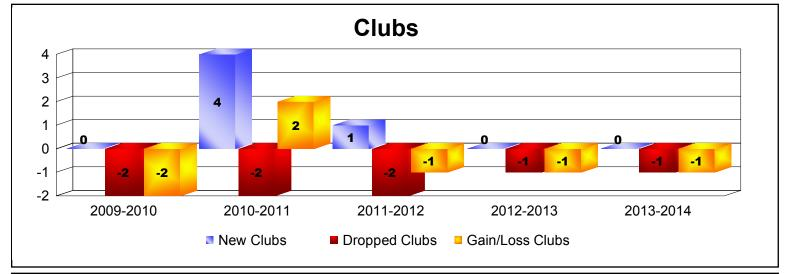
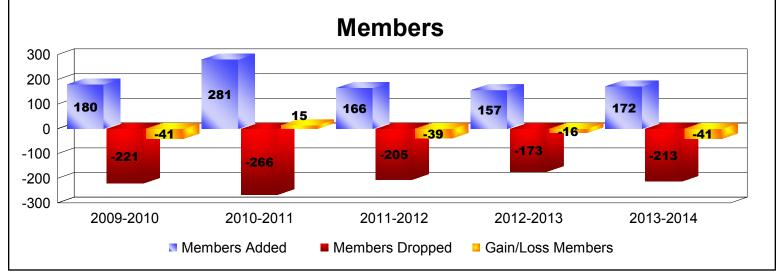
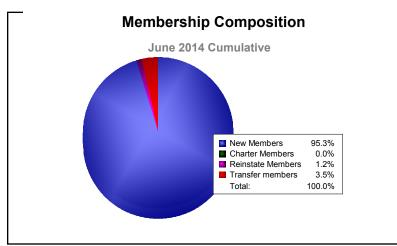
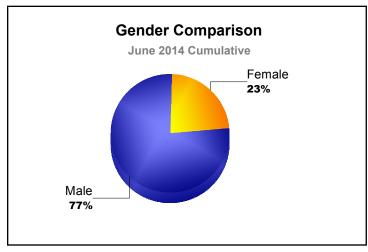
District 5 NE As of June 2014 Cumulative

Year	New Clubs	Dropped Clubs	Gain/ Loss Clubs	New Members	Charter Members	Reinstate Members	Transfer Members	Total Member Added	Total Members Dropped	Gain/ Loss Members
2009-2010	0	-2	-2	168	0	10	2	180	-221	-41
2010-2011	4	-2	2	167	103	10	1	281	-266	15
2011-2012	1	-2	-1	111	33	7	15	166	-205	-39
2012-2013	0	-1	-1	151	0	3	3	157	-173	-16
2013-2014	0	-1	-1	164	0	2	6	172	-213	-41
Average	1	-2	-1	152	27	6	5	191	-216	-24









MBR0065 Page 1 of 1 9/2/2014 12:28:26PM